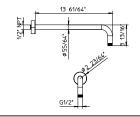


DROTE 96K053

9926V2





Features
- Horizontal 13 61/64" Brass arm.
- Arm 1/2" NPT connection.

Material
Solid brass.
Finishes resist corrosion and tarnish

Certifications

· ASME A112.18.1/CSA B125.1-12

· California Energy Commission (CEC)

· ADA

Available color finishes

- Available color finishes
 10 chrome
 34 matt copper.
 36 brushed dark nickel.
 38 matt black.
 43 matt white.
 49 brushed steel finish.
 50 bronze.
 53 gold.
 68 polish nickel.

Technical information

All product dimensions are nomi

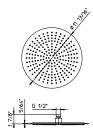
Wall-mounted.

Max flow rate: 2 gpm.

Warranty
- Limited warranty.
- See website for detailed warranty information.

Note
Install this product according to the installation guide.
In a measurements confirm with product
Palazzani reserves the right to make revisions without notice to product specifications.





code **9926V6**

Features
Inox headshower Ø 11 13/16".
Headshower 1/2" connection.

Certifications · ADA

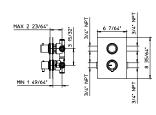
Technical information
All product dimensions are nominal
Max flow rate: 2 gpm.

Warranty
- Limited warranty.
- See website for detailed warranty information.

Note
Install this product according to the installation guide.
- Final measurements confirm with product
- Palazzani reserves the right to make revisions without notice to product specifications.

code 992774 + 962503





Features

Themostatich volume and temperature control pressure balance 2 way complete with concealed parts.

Temperature memory allows faucet to be turned on and off at any temperature setting.

Safety stop at 387.

Built in non-return valve.

Ceramic disc valves longevity standards for a lifetime of durable performance.

Valve body cast brass.

Technical information

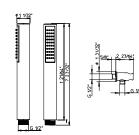
All product dimensions a
 Faucet flow rate: 7.5 gpm
 Pressure 60 psi.

Warranty Limited warranty. See website for detailed warranty information.

Install this product according to the installation guide.
 Final measurements confirm with product.
 Palazzani reserves the right to make revisions without notice to product specifications.

code **991023**





Features
- Fixed bracket in brass with water delivery.
- Flexible tube 4 11 1/16".
- Handshower in abs of 3/32".
- Easy-clean system.
- Coated with 20 micron of chrome.

Material
Solid brass.
ABS.
Finishes resist corrosion and tarnish.

Certifications · ADA

Available color finishes · 10 chrome

Technical information

All product dimensions are nominal

Max flow rate: 2 gpm.

Wall-mount. Pressure: 45 psi.

Note
Install this product according to the installation guide.
Final measurements confirm with product

product.
- Palazzani reserves the right to make revisions without notice to product specifications.

TALY